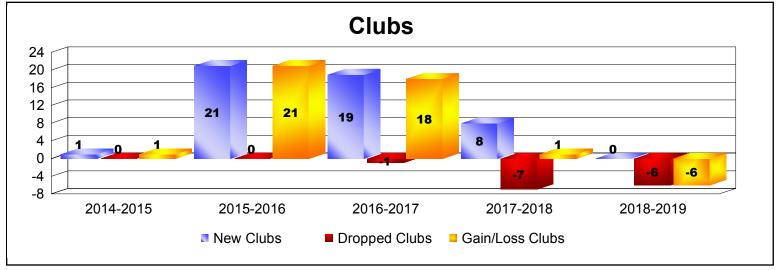
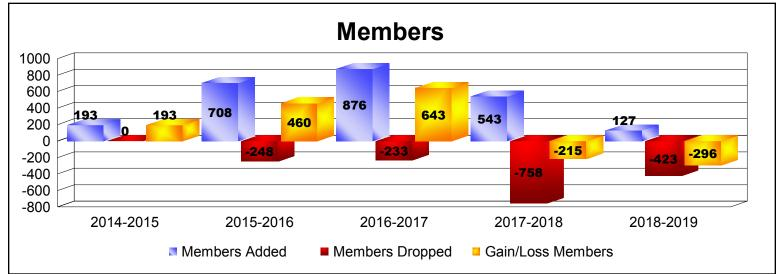
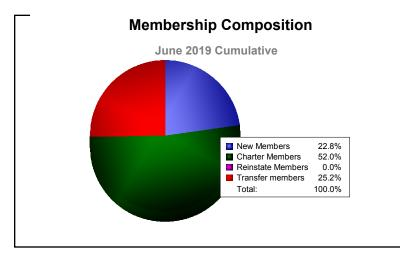
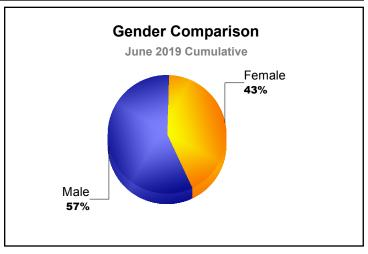
District 392 As of June 2019 Cumulative

Year	New Clubs	Dropped Clubs	Gain/ Loss Clubs	New Members	Charter Members	Reinstate Members	Transfer Members	Total Member Added	Total Members Dropped	Gain/ Loss Members
2014-2015	1	0	1	0	193	0	0	193	0	193
2015-2016	21	0	21	66	642	0	0	708	-248	460
2016-2017	19	-1	18	288	572	0	16	876	-233	643
2017-2018	8	-7	1	244	270	15	14	543	-758	-215
2018-2019	0	-6	-6	29	66	0	32	127	-423	-296
Average	10	-3	7	125	349	3	12	489	-332	157









MBR0065 Page 1 of 1 10/3/2019 3:10:33PM